This is a translation into English of a report issued in French and it is provided solely for the convenience of English-speaking users.

This report should be read in conjunction with and construed in accordance with French law and professional standards applicable in France.

Total Capital

Period from January 1 to September 30, 2020

Statutory auditors' review report on the condensed interim financial statements

KPMG Audit

Département de KPMG S.A.

Tour Eqho

2, avenue Gambetta

92066 Paris-La Défense cedex
S.A. au capital de € 5 497 100

775 726 417 R.C.S. Nanterre

Commissaire aux Comptes Membre de la compagnie régionale de Versailles ERNST & YOUNG Audit
Tour First
TSA 14444
92037 Paris-La Défense cedex
S.A.S. à capital variable
344 366 315 R.C.S Nanterre

Commissaire aux Comptes Membre de la compagnie régionale de Versailles

**Total Capital** 

Period from January 1 to September 30, 2020

Statutory auditors' review report on the condensed interim financial statements

To the Chairman and Chief Executive Officer,

In our capacity as statutory auditors of Total Capital and in accordance with your request, we have performed a review of the accompanying condensed interim financial statements for the period from January 1 to September 30, 2020.

Management is responsible for the preparation and presentation of these condensed interim financial statements that were prepared on October 29, 2020 on the basis of the information available at that date in the evolving context of the crisis related to Covid-19 and of difficulties in assessing its impact and future prospects. As it is not intended to be presented to the shareholders they have not been approved by the Board of Directors. Our role is to express a conclusion on these condensed interim financial statements based on our review.

We conducted our review in accordance with professional standards applicable in France and the professional guidance issued by the French Institute of Statutory Auditors (*Compagnie nationale des commissaires aux comptes*) relating to this engagement. A review consists of making inquiries, primarily of persons responsible for financial and accounting matters and applying analytical and other review procedures. A review is substantially less in scope than an audit conducted in accordance with professional standards applicable in France and consequently does not enable us to obtain assurance that we would become aware of all significant matters that might be identified in an audit. Accordingly, we do not express an audit opinion.

Based on our review, nothing has come to our attention that causes us to believe that the accompanying condensed interim financial statements are not prepared, in all material respects, in accordance with evaluation and accounting principles set out in the notes to the condensed interim financial statements.

Paris-La Défense, October 30, 2020

The Statutory Auditors French original signed by

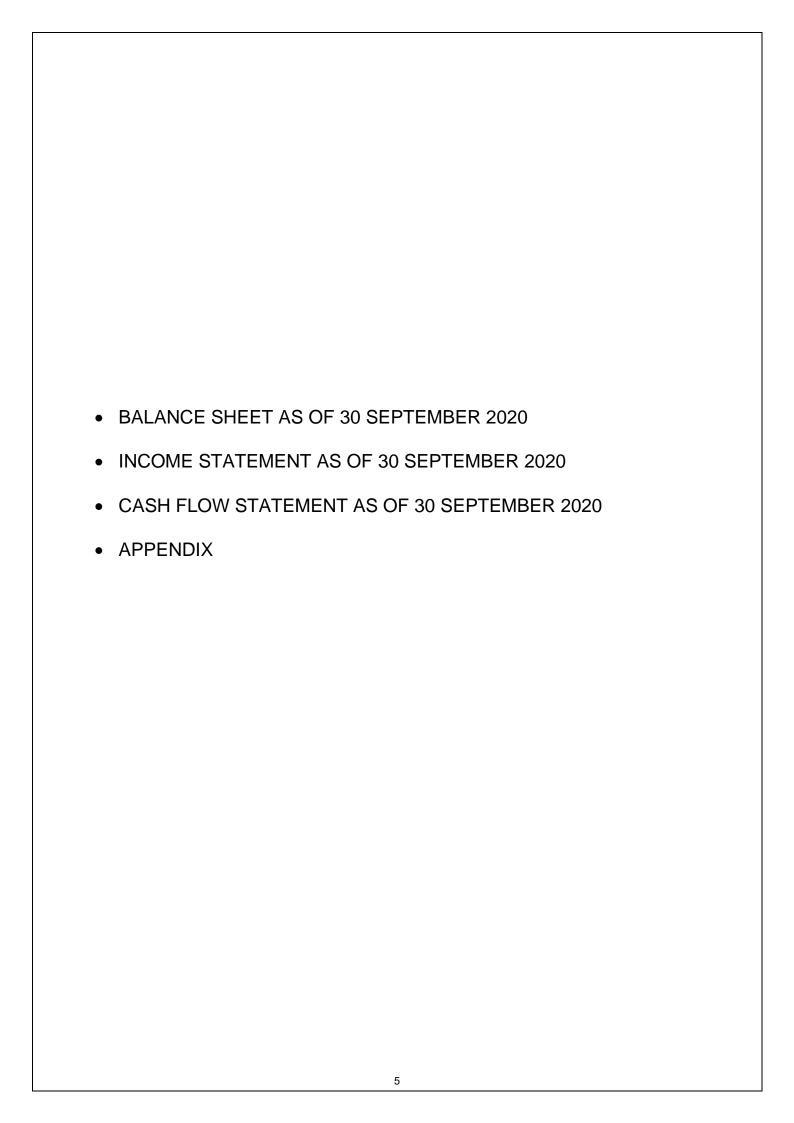
KPMG Audit Département de KPMG S.A. **ERNST & YOUNG Audit** 

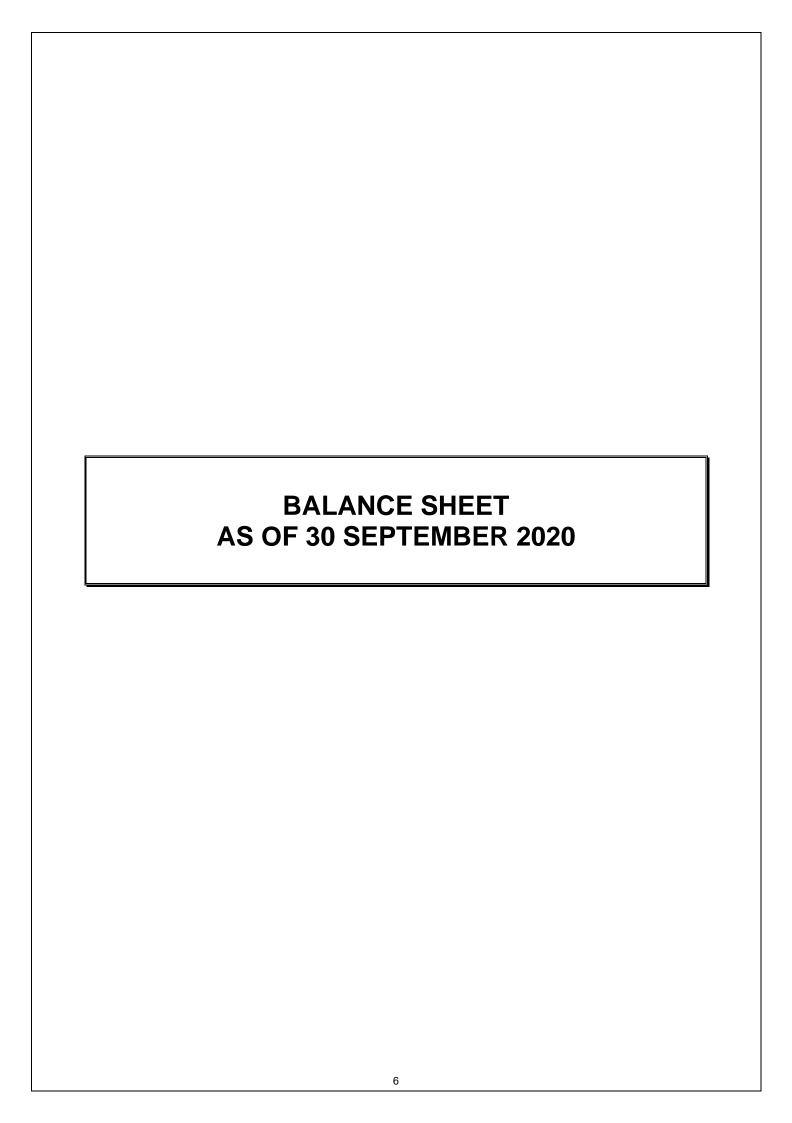
Jacques-François Lethu

Laurent Vitse

TOTAL CAPITAL
2, PLACE JEAN MILLIER
LA DEFENSE 6
92400 COURBEVOIE
R.C.S. 428 292 023

# CONDENSED FINANCIAL STATEMENTS AS OF 30 SEPTEMBER 2020

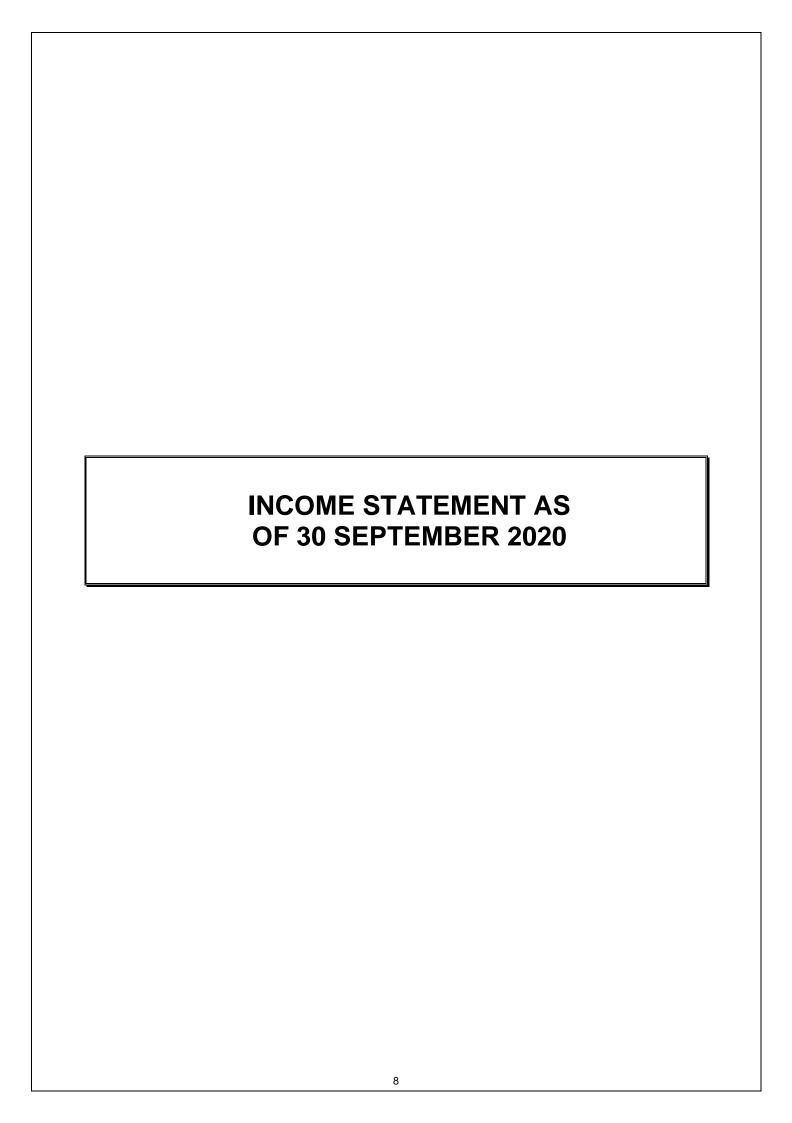




## TOTAL CAPITAL (in euros)

#### **BALANCE SHEET AS OF 30 SEPTEMBER 2020**

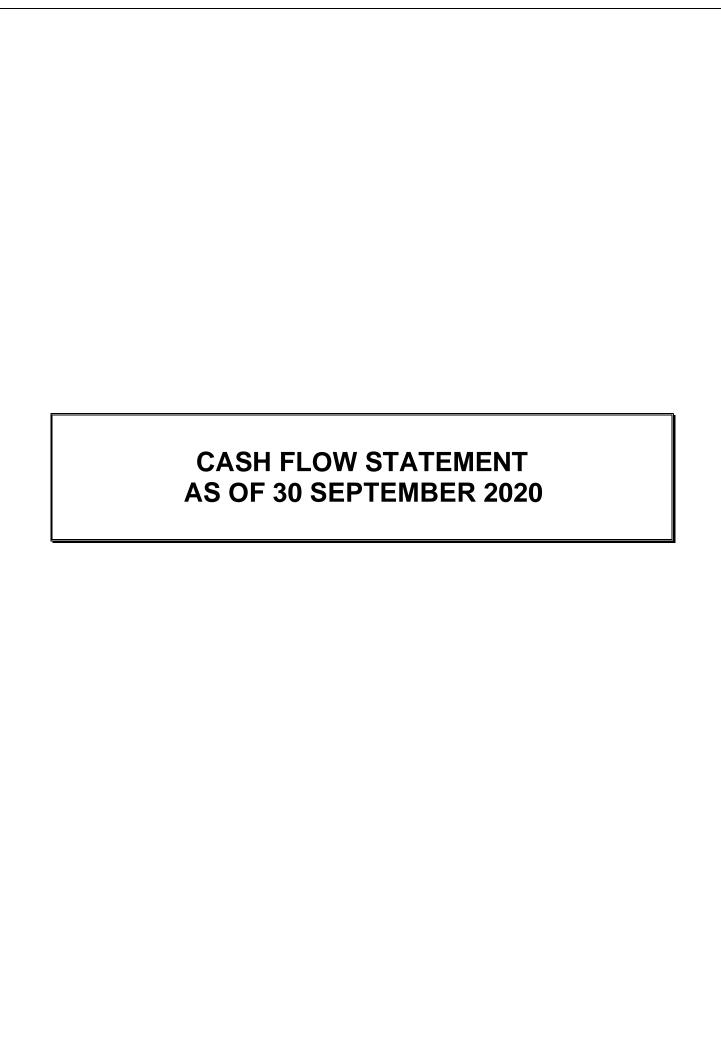
	30-Sep-20						
ASSETS	Gross	Amortizations, depreciations and provisions	Net	31-Dec-19	LIABILITIES	30-Sep-20	31-Dec-19
FIXED ASSETS					SHAREHOLDERS' EQUITY (note 3)		
FINANCIAL ASSETS (note 2)	3,338,635,097		3,338,635,097	4,604,821,702	Capital	300,000	300,000
Long-term loans after swaps Drawdowns on credit facilities Accrued interests on long-term loans after swaps Accrued interests on credit facilities	3,320,208,405 18,426,692		3,320,208,405 18,426,692	4,572,992,701 31,829,001	Reserves Legal Reserves Retained Earnings	<b>9,881,156</b> 30,000 9,851,156	<b>8,778,792</b> 30,000 8,748,792
					Income for fiscal year	1,512,711	1,102,364
SUB TOTAL I	3,338,635,097		3,338,635,097	4,604,821,702	SUB TOTAL I	11,693,867	10,181,156
					PROVISIONS SUB TOTAL II		
CURRENT ASSETS					LIABILITIES		
ACCOUNTS RECEIVABLE	1,929,495,652		1,929,495,652	2,016,521,327		3,338,485,098	4,603,857,082
Current accounts and inter-company loans Deposits and security deposits Tax and social receivables Other receivables	595,333,857 945,095,037 11,556 603,939		595,333,857 945,095,037 11,556 603,939	354 1,558,244,947 1,075,758 5,743,199	Debenture loans after hedge swaps Accrued interests on debenture loans after swaps	3,320,208,405 18,276,693	4,572,992,701 30,864,381
Accrued income / dedicated swaps Cash available	388,451,263		388,451,263	451,457,069	Miscellaneous borrowings and financial debts	1,915,675,945	2,005,038,729
					Commercial Papers Bank and security deposits Creditor current accounts Related accounts payables / miscellaneous financial liabilities	683,293,475 576,170,000 268,088,370	49,460,000 1,504,372,756
					Accrued liabilities / dedicated swaps  Diverse liabilities	388,124,100	451,205,973
					Operating liabilities	611,343	329,534
					Trade notes and account payables Tax and social liabilities Accrued income	259,534 351,809	329,534
SUB TOTAL II	1,929,495,652		1,929,495,652	2,016,521,327	SUB TOTAL III	5,254,772,386	6,609,225,345
PREPAID EXPENSES III					PREPAID INCOME IV	1,664,497	1,936,528
TOTAL (I+II+III) EUR	5,268,130,749		5,268,130,749	6,621,343,029	TOTAL (I+II+III+IV) EUR	5,268,130,749	6,621,343,029



# TOTAL CAPITAL (in euros)

#### **INCOME STATEMENT AS OF 30 SEPTEMBER 2020**

EXPENSES	30-Sep-20	31-Dec-19	30-Sep-19	INCOME	30-Sep-20	31-Dec-19	30-Sep-19
OPERATING EXPENSES  External expenses Taxes	1,031,787 0	1,423,363 0	989,642 0	OPERATING INCOME  Miscellaneous income	0	0	0
SUB TOTAL I	1,031,787	1,423,363	989,642	SUB TOTAL I	0	0	0
FINANCIAL EXPENSES				FINANCIAL INCOME			
Interests on debenture loans after swaps Interests on commercial papers Interests on NEU CP (ex Billets de Trésorerie) Interests on loans Interests on current accounts Interests on bank and security deposits Interests on dedicated swaps Other financial expenses and swap points Foreign exchange loss Diverse financial expenses	119,465,271 11,204,736 0 0 17,129 6,955,920 1,304,469,845 79,961 414,821	195,238,840 55,220,861 0 0 22,691 4,924,491 2,076,977,249 146,040 0	148,331,957 42,694,359 0 0 29,573 2,515,459 1,562,921,091 111,895 0	Interests on credit facilities Interests on inter-company loans Interests on current accounts	42,670,787 79,671,713 0 0 11,204,736 7,103,174 1,304,469,845 79,961 0 532,128	491,477 0 54,694,117 4,347,589 2,077,328,355 146,040 182,239	45,520,950 103,850,952 491,477 0 42,678,047 2,261,191 1,563,084,986 111,895 312,368 706,294
SUB TOTAL II	1,442,607,682	2,332,530,171	1,756,604,334	SUB TOTAL II	1,445,732,343	2,335,515,372	1,759,018,160
EXTRAORDINARY EXPENSES	0	0	0	EXTRAORDINARY INCOME	0	0	0
SUB TOTAL III	0	0	0	SUB TOTAL III	0	0	0
INCOME TAX IV  NET INCOME FOR THE PERIOD	580,163 1,512,711	459,474 1,102,364	437,668 986,516		0	0	0
TOTAL	1,445,732,343	2,335,515,372	1,759,018,160	TOTAL	1,445,732,343	2,335,515,372	1,759,018,160




### **TOTAL CAPITAL**

# **CASH FLOW STATEMENT**

in thousands of euros

	30/09/2020	31/12/2019	
OPERATING CASH FLOW			
Fiscal period income as of 31.12.2019 Fiscal period income as of 30.09.2020	1,513	1,102	
Decrease (increase) of working capital requirement	6,580	(9,509)	
Net Operating Cash Flow	8,093	(8,407)	
INVESTING CASH FLOW		_	
Increase in long-term loans	(2,320)	(1,729,054)	
Repayment of long-term loans	1,120,155	3,040,611	
Net Investing Cash Flow	1,117,835	1,311,557	
FINANCING CASH FLOW			
Dividends paid			
Net loans issued	(421,545)	(1,348,374)	
Changes in short-term financial liabilities	(998,508)	180,740	
Changes in short-term receivables	311,264	(171,535)	
Net Financing Cash Flow	(1,108,789)	(1,339,169)	
Cash increase (decrease)	17,139	(36,019)	
Impact of foreign exchange fluctuations	(17,139)	36,019	
Cash at the beginning of the period	0	0	
Cash at the end of the period	0	0	



# **APPENDIX**

# **TABLE OF CONTENTS**

	Note
Accounting rules	1
Financial assets	2
Change in shareholder's equity	3
Debenture loans and similar debt debentures	4
Off-balance sheet commitments	5

Those interim financial statements were prepared with respect to the French National Accounting Board (*Conseil National de Comptabilité*) "recommendation n°99.R.01" dated 18 March 1999 and related to the interim financial statements. They do not include all the information usually required in the financial statements according to the French GAAP. However, they present a selection of notes describing significant facts and operations in order to understand the evolution in the financial statements and performance of the company that could have occurred since the last financial statement as of 31 December 2019.

#### SIGNIFICANT EVENTS

During the third quarter of 2020, Total Capital continued its activity on debt capital markets through various debt issuance programmes, in particular commercial paper, together with a management of interest rate and currency risk.

For short-term borrowings, Total Capital can issue under Commercial Paper programmes (US CP, EURO CP) and under a NEU CP (ex Billets de Trésorerie) programme.

For long-term borrowings, Total Capital can issue along with TOTAL SE, Total Capital Canada and Total Capital International, as principal issuer under the EMTN programme (guaranteed by TOTAL SE), under a US SEC-Registered Shelf programme (guaranteed by TOTAL SE) and under an AMTN programme in Australia (guaranteed by TOTAL SE). Total Capital can also issue on a stand-alone basis (guaranteed by TOTAL SE).

During the third quarter of 2020, Total Capital did not issue any debenture loan.

Total Capital's issuance programmes have long-term and short-term ratings by Standard and Poor's: A+/A-1, and by Moody's: Aa3/P-1. These ratings were made possible thanks to TOTAL SE's guarantee granted to these programmes. TOTAL SE has a long-term and a short-term rating by Standard and Poor's: A+/A-1 with a Negative outlook, and by Moody's: Aa3/P-1 with a Negative outlook. On 25th March 2020, Standard and Poor's revised TOTAL SE's outlook from Positive to Negative. Similarly, on April 1st, 2020, Moody's revised TOTAL SE's outlook from Stable to Negative.

Interest rates and currency transactions were concluded by empowered entities of TOTAL SE in association with the development of the financial activities of Total Capital, towards the Group as well as the market.

#### **ENVIRONMENT**

The coronavirus pandemic, whose first cases were identified in China in October 2019, has required generalised and worldwide lockdown measures to tackle the sanitary crisis, triggering a global economic crisis. While these measures proved effective on the short term, a second wave seems to hit the world population and maintains uncertainties regarding the speed at which the economy will catch-up, in spite of the numerous stimulus packages and the expansive monetary policies. It is therefore still very difficult at this stage to fully assess the effects that this crisis will have on the economy and the global financial system.

#### **Note 1: ACCOUNTING RULES**

Accounting rules and methods used for interim accounts are the same as the ones used for Year End 2019 accounts.

#### **TOTAL CAPITAL**

#### **Note 2: FINANCIAL ASSETS**

Financial fixed assets consist exclusively of loans and drawdowns on credit facilities for the Group companies. No grant was made during the period.

#### Note 3: CHANGE IN SHAREHOLDERS' EQUITY

in thousands of euros

2019	POSITION AT THE OPENING OF FISCAL YEAR	NET INCOME APPROPRIATION 2018	POSITION AS OF 31/12/2019
Share capital	300		300
Legal reserve	30		30
Retained earnings	2,373	6,375	8,748
Income for fiscal year 2018	6,375	(6,375)	
Dividend distribution		0	4.400
Income as of 31/12/2019			1,102
TOTAL SHAREHOLDERS' EQUITY	9,078	0	10,181

in thousands of euros

2020	POSITION AT THE OPENING OF FISCAL YEAR	NET INCOME APPROPRIATION 2019	POSITION AS OF 30/09/2020
Share capital Legal reserve Retained earnings Income for fiscal year 2019 Dividend distribution	300 30 8,748 1,102	1,102 (1,102)	•
Income as of 30/09/2020			1,513
TOTAL SHAREHOLDERS' EQUITY	10,181	0	11,694

#### NOTE 4: DEBENTURE LOANS AND SIMILAR DEBT DEBENTURES

No debenture loans were issued during the period.

Reimbursement of debenture loans at maturity during the period were 1,250 M USD in nominal value.

#### Note 5: OFF-BALANCE SHEET COMMITMENTS

Derivative financial instruments - interest rate risk management

No interest rate swap and cross currency swap matched to new debenture loans were issued during the period. No interest rate swap and cross currency swap matched to debenture loans reimbursed during the period have matured.